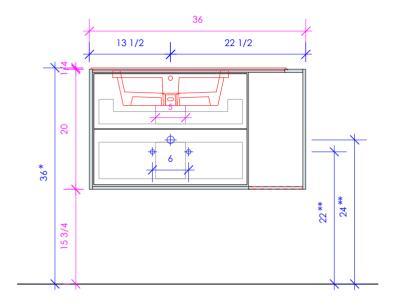
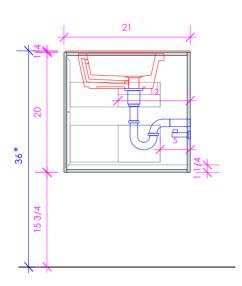
# LACAVA

## **LINEA**

LIN-UN-36L





- \* Recommended installation height
- \*\* Recommended plumbing location

### **FEATURES:**

- WALL MOUNT VANITY
- TWO DRAWERS WITH SELF-CLOSE GLIDES
- INTERIOR DRAWERS STAINED TO REFLECT EXTERIOR FINISH
- MITERED DETAILING ON DRAWERS
- DECORATIVE HARDWARE K450 INCLUDED BUT NOT INSTALLED - CAN BE INSTALLED UPON REQUEST
- USED WITH LIN-UN-36LF FRAME, LIN-UN-36LT COUNTERTOP AND 5452UN SINK (SOLD SEPARATELY)
- PROUDLY HANDMADE IN THE USA
- MANUFACTURED WITH LOW VOC FINISHES AND WOOD FROM RENEWABLE FORESTS

### FINISHES:

WOOD:

STANDARD:

02 - NATURAL CHERRY 07 - NATURAL WALNUT 24 - CLASSIC WALNUT

20 - ASH GRAY

06 - WENGE 33 - AFRICAN MAHOGANY PREMIUM:

22 - GRAY ZEBRA 31 - WHITE OAK 47 - SMOKY WALNUT

08 - MATTE WHITE 35 - MATTE ARDESIA 54 - MATTE TALIPE

50 - HORIZON BLUE 85 - GLOSS WHITE

SOLID SURFACE:

G - POLISHED WHITE

M - SATIN WHITE

16 - MATTE BLACK

88 - GLOSS ARDESIA 84 - GLOSS TALIPE 86 - GLOSS BLACK

37 - WEATHERED OAK

52 - SILVER OAK

LUXURY:

08T1 - WHITE W/ TEXTURE 35T1 - ARDESIA W/ TEXTURE 54T1 - TAUPE W/ TEXTURE 16T1 - BLACK W/ TEXTURE

METALS: LIN-UN-36LF

METAL: FRAME

21 - BRUSHED STAINLESS STEEL 10 - POLISHED STAINLESS STEEL 51 - BRUSHED BRASS 44 - MATTE BLACK

### COUNTERTOP: LIN-UN-36LT

STONE: QUARTZ:

WH - BIANCO PR - PURO IN-IINAC

FS - FOSSIL AH - ASH

SL - ATHENS BN - STORM CA - CREMA

LACAVA reserves the right to revise any dimension or information on this sheet without notice. Dimensions are nominal and may vary within an industry accepted tolerance of 1/4". Cabinets with vanity top' sinks are made to the matching sink and dimensions may vary. LACAVA is not responsible for any cutouts, countertops, or furniture made without the actual product or template. Differences in color, grain, appearance, and texture are inherent in all natural woodwork and should be expected. Variances in these qualities are not deemed manufacturing defects and will not be accepted as valid reasons for return or exchanges. Plumbing specifications are only a guideline and may need alteration based on application.

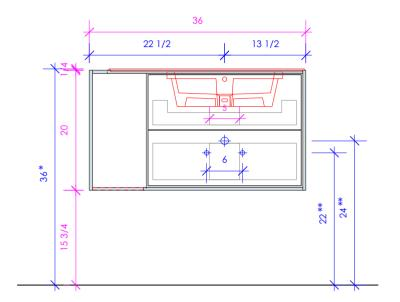
6630 WEST WRIGHTWOOD CHICAGO, IL 60707

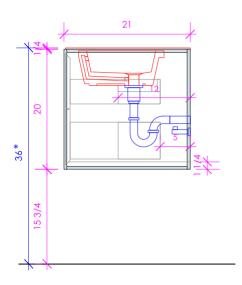
PH: 773-637-9600 LACAVA.COM FAX: 773-637-9601 INFO@LACAVA.COM

# LACAVA

## **LINEA**

LIN-UN-36R





- \* Recommended installation height
- \*\* Recommended plumbing location

### **FEATURES:**

- WALL MOUNT VANITY
- TWO DRAWERS WITH SELF-CLOSE GLIDES
- INTERIOR DRAWERS STAINED TO REFLECT EXTERIOR FINISH
- MITERED DETAILING ON DRAWERS
- DECORATIVE HARDWARE K450 INCLUDED BUT NOT INSTALLED - CAN BE INSTALLED UPON REQUEST
- USED WITH LIN-UN-36RF FRAME, LIN-UN-36RT COUNTERTOP AND 5452UN SINK (SOLD SEPARATELY)
- PROUDLY HANDMADE IN THE USA
- MANUFACTURED WITH LOW VOC FINISHES
  AND WOOD FROM RENEWABLE FORESTS

### FINISHES:

WOOD:

STANDARD:

02 - NATURAL CHERRY 07 - NATURAL WALNUT 24 - CLASSIC WALNUT

24 - CLASSIC WALN 20 - ASH GRAY

06 - WENGE

BN - STORM

33 - AFRICAN MAHOGANY PREMIUM:

22 - GRAY ZEBRA 31 - WHITE OAK

47 - SMOKY WALNUT 08 - MATTE WHITE

08 - MATTE WHITE 35 - MATTE ARDESIA 54 - MATTE TAUPE 16 - MATTE BLACK LUXURY:

37 - WEATHERED OAK 52 - SILVER OAK 50 - HORIZON BLUE

85 - GLOSS WHITE 88 - GLOSS ARDESIA 84 - GLOSS TALIPE

86 - GLOSS BLACK

METALS: LIN-UN-36RF

08T1 - WHITE W/ TEXTURE

54T1 - TAUPE W/ TEXTURE

16T1 - BLACK W/ TEXTURE

35T1 - ARDESIA W/ TEXTURE

#### COUNTERTOP: LIN-UN-36RT

STONE: QUARTZ:

WH - BIANCO PR - PURO LN - LINAC FS - FOSSIL SL - ATHENS AH - ASH M - SATIN WHITE
G - POLISHED WHITE

METAL: FRAME
21 - BRUSHED STAINLESS STEEL

10 - POLISHED STAINLESS STEEL 51 - BRUSHED BRASS 44 - MATTE BLACK

LACAVA reserves the right to revise any dimension or information on this sheet without notice. Dimensions are nominal and may vary within an industry accepted tolerance of 1/4". Cabinets with 'vanity top' sinks are made to the matching sink and dimensions may vary. LACAVA is not responsible for any cutouts, countertops, or furniture made without the actual product or template. Differences in color, grain, appearance, and texture are inherent in all natural woodwork and should be expected. Variances in these qualities are not deemed manufacturing defects and will not be accepted as valid reasons for return or exchanges. Plumbing specifications are only a guideline and may need alteration based on application.

6630 WEST WRIGHTWOOD CHICAGO, IL 60707 PH: 773-637-9600 FAX: 773-637-9601 LACAVA.COM INFO@LACAVA.COM

CA - CREMA